# 

Please write clearly in	ı block capitals.		
Centre number		Candidate number	
Surname			
Forename(s)			
Candidate signature			

## GCSE BIOLOGY

Higher Tier Paper 1H

Tuesday 15 May 2018

Afternoon

Time allowed: 1 hour 45 minutes

#### Materials

For this paper you must have:

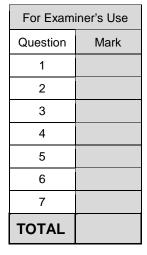
- a ruler
- a scientific calculator.

#### Instructions

- Use black ink or black ball-point pen.
- Fill in the boxes at the top of this page.
- Answer all questions in the spaces provided.
- Do all rough work in this book. Cross through any work you do not want to be marked.
- In all calculations, show clearly how you work out your answer.

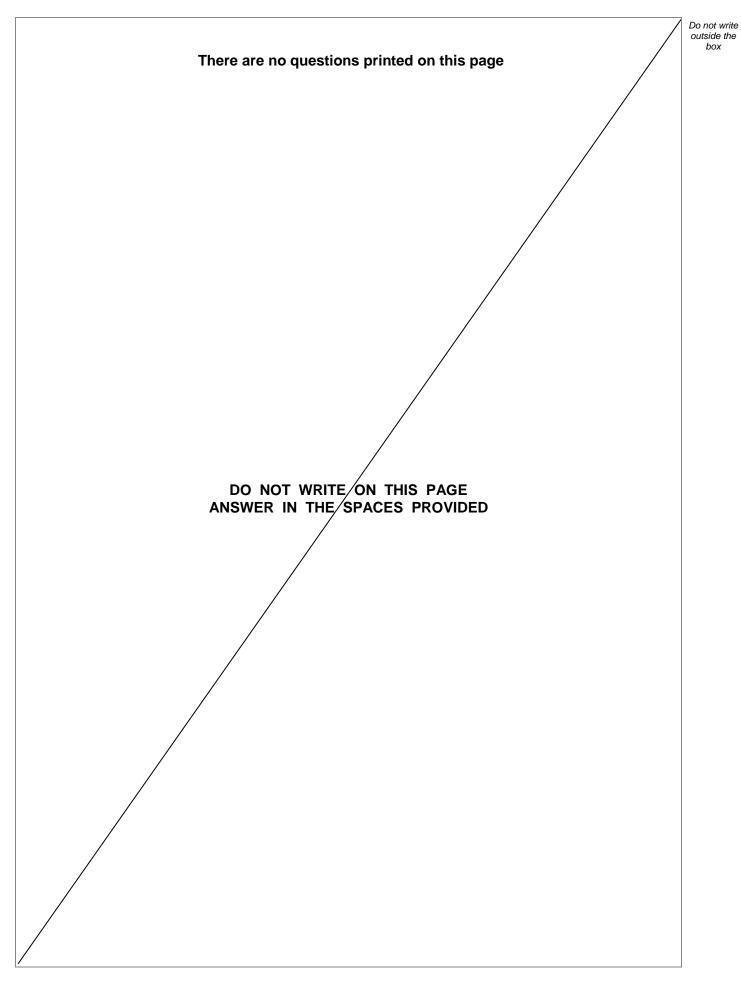
#### Information

- There are 100 marks available on this paper.
- The marks for questions are shown in brackets.
- You are expected to use a calculator where appropriate.
- You are reminded of the need for good English and clear presentation in your answers.











0 1	Eating food containing Salmonella bacteria can cause illness.	Do not v outside box
0 1.1	Two symptoms of infection by Salmonella are vomiting and diarrhoea.	
	What causes these symptoms? [1 mark]	
01.2	Give <b>two</b> ways a person with a mild infection of <i>Salmonella</i> can help prevent the spread of the bacteria to other people. [2 marks]	
	2	
0 1.3	In very serious infections of <i>Salmonella</i> , a doctor can prescribe drugs to kill the bacteria. What type of drug can the doctor prescribe to kill the bacteria? [1 mark]	
0 1.4	A person with AIDS may take longer than a healthy person to recover from a	
	Salmonella infection. Explain why. [2 marks]	



Turn over ►

Do not write outside the

box

### 0 1 . 5 Salı

Salmonella bacteria can be transmitted from chickens to humans. Chickens can be vaccinated to prevent the transmission of Salmonella bacteria to humans.

Suggest **one** other way farmers could prevent the transmission of *Salmonella* from chickens to humans.

[1 mark]

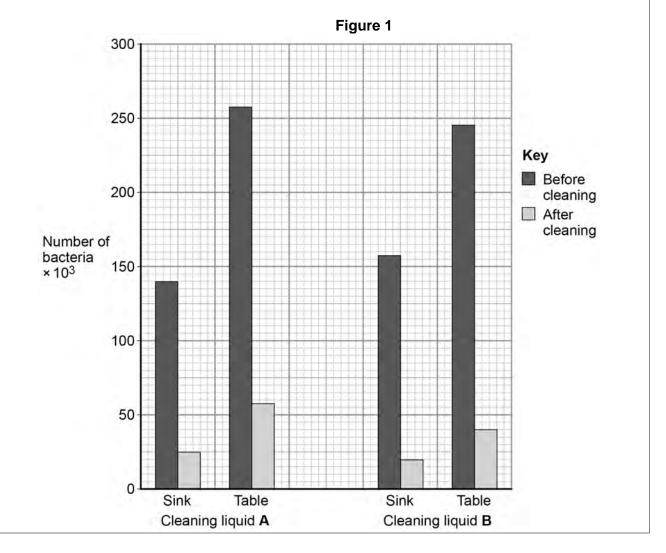
A restaurant owner employed a scientist to test the effectiveness of two kitchen cleaning liquids.

The scientist took samples from two work surfaces:

- before the surfaces had been cleaned with the cleaning liquids
- after the surfaces had been cleaned with the cleaning liquids.

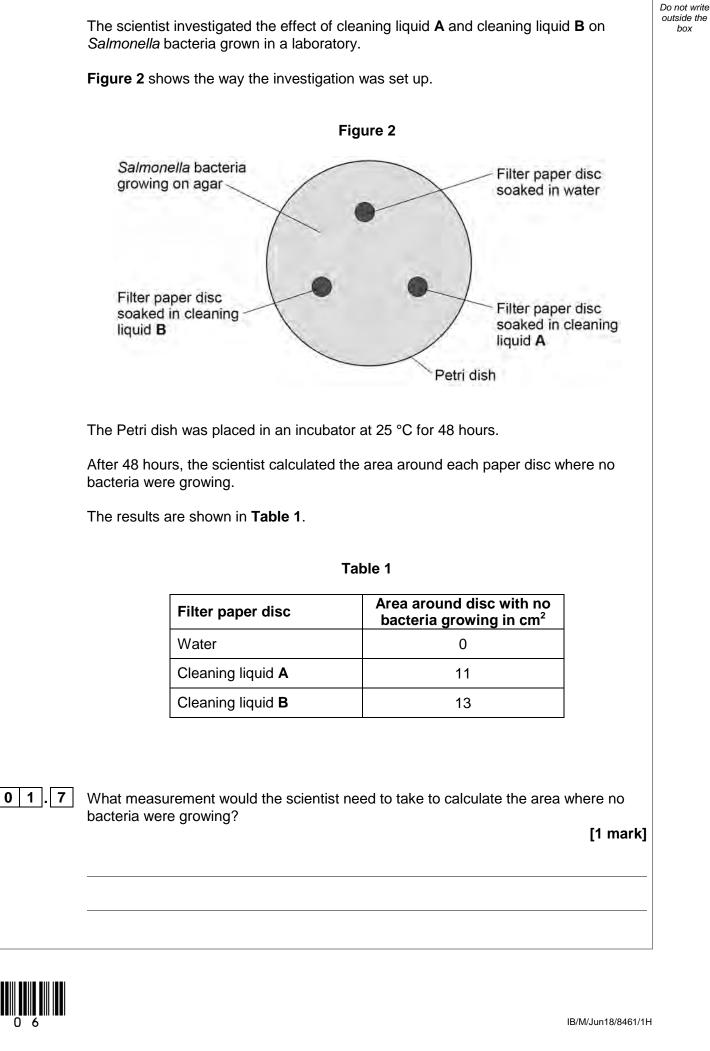
The samples were then analysed for the number of bacteria they contained.

The results are shown in Figure 1.





0 1 . 6	Which cleaning liquid is the more effective?	Do not write outside the box
	Give a reason for your answer.	
	[1 mark]	
	Cleaning Liquid	
	Reason	
	Question 1 continues on the next page	
	Turn over ►	



0 1.8	Give <b>one</b> change to the investigation that would allow the scientist to check if the results are repeatable.	Do not write outside the box
	[1 mark]	
01.9	The scientist showed the results to the restaurant owner. Both cleaning liquids cost the same per dm <sup>3</sup> . Suggest <b>one</b> other factor the restaurant owner should consider when choosing which cleaning liquid to use. [1 mark]	
	Turn over for the next question	11
	Turn over ►	

7



IB/M/Jun18/8461/1H

Do not write outside the

box

0 2 Metabolism is the sum of all the chemical reactions in the cells of the body.

One metabolic reaction is the formation of lipids.

**2**. **1** Give **one** other metabolic reaction in cells.

[1 mark]

Table 2 shows the mean metabolic rate of humans of different ages.

#### Table 2

Age in years	Mean metabolic rate in kJ/m²/hour		
	Males	Females	
5	53	53	
15	45	42	
25	39	35	
35	37	35	
45	36	35	

02.2

0

What two conclusions can be made from the data in Table 2?

Tick two boxes.

As age increases, mean metabolic rate of males and females increases.

Males have a higher metabolic rate than females after five years of age.

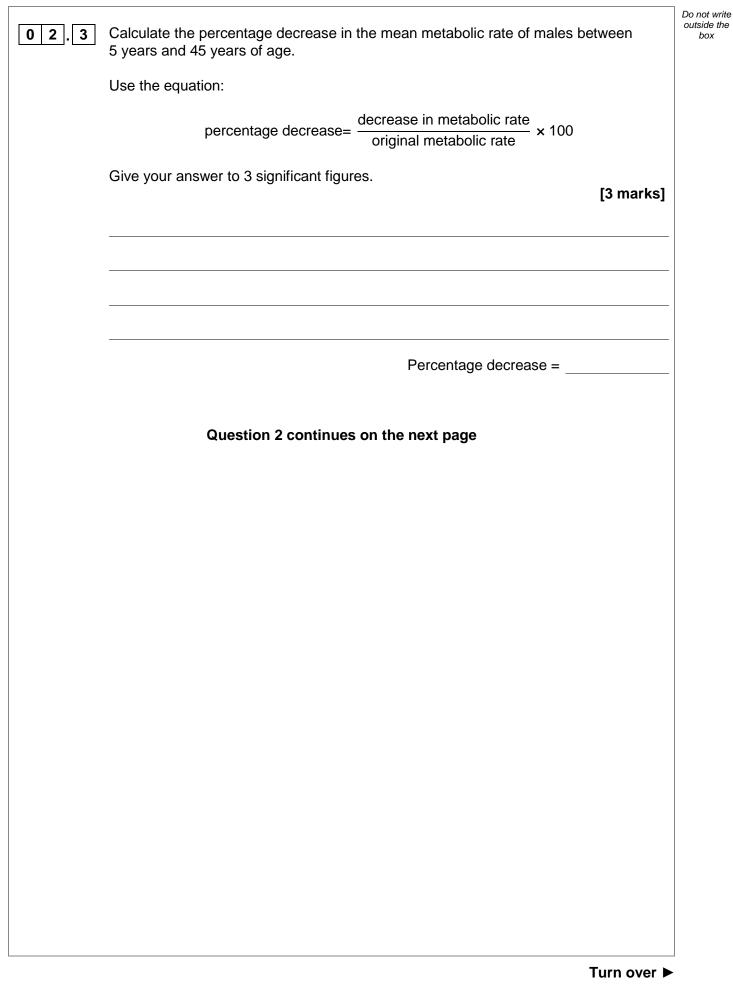
The mean metabolic rate of females decreases faster than males up to 25 years of age.

The mean metabolic rate of males and females decreases more quickly after the age of 35.

There is no relationship between age and mean metabolic rate.









Do not write outside the box

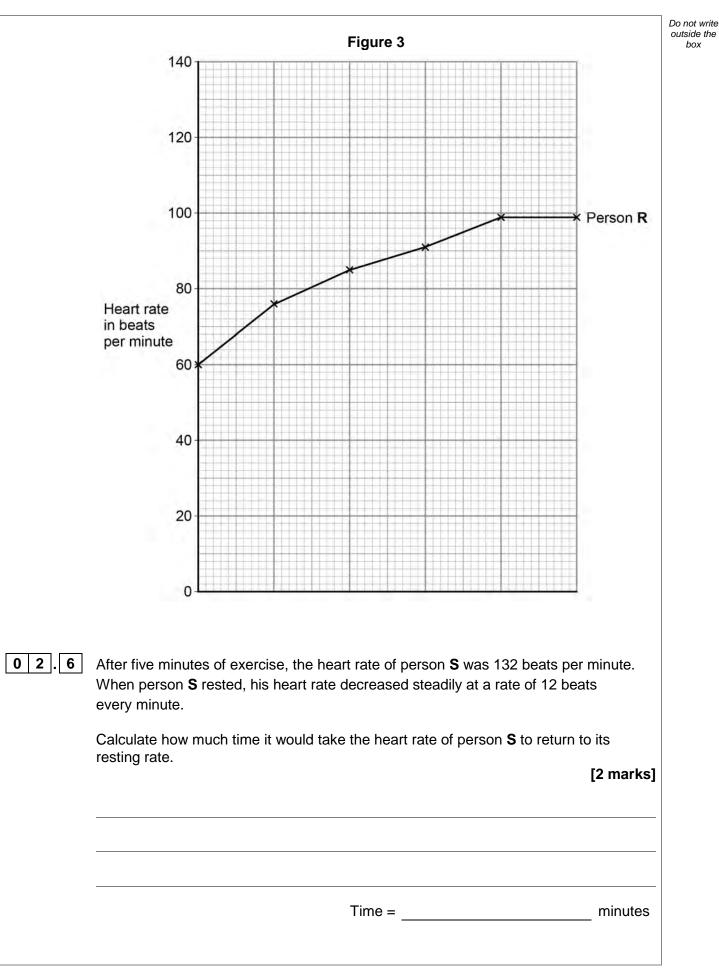
Regular exercise can increase metabolic rate.

Two people did five minutes of gentle exercise from rest.

Table 3 shows the effect of the exercise on their heart rates.

Table 3	Та	bl	е	3
---------	----	----	---	---

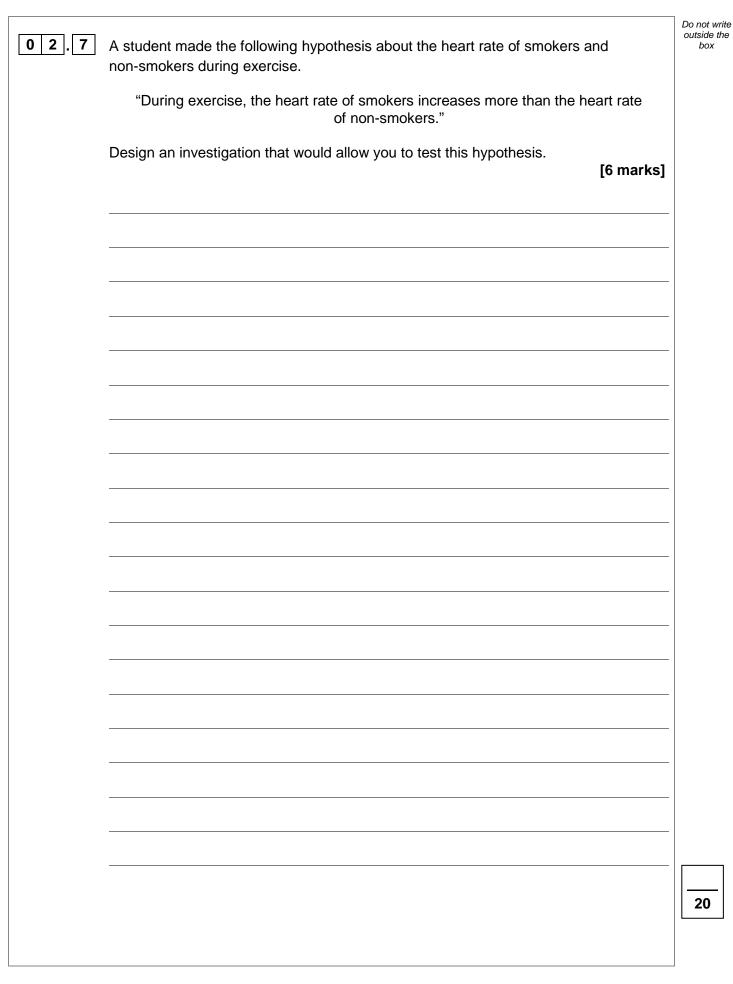




11



Turn over ►

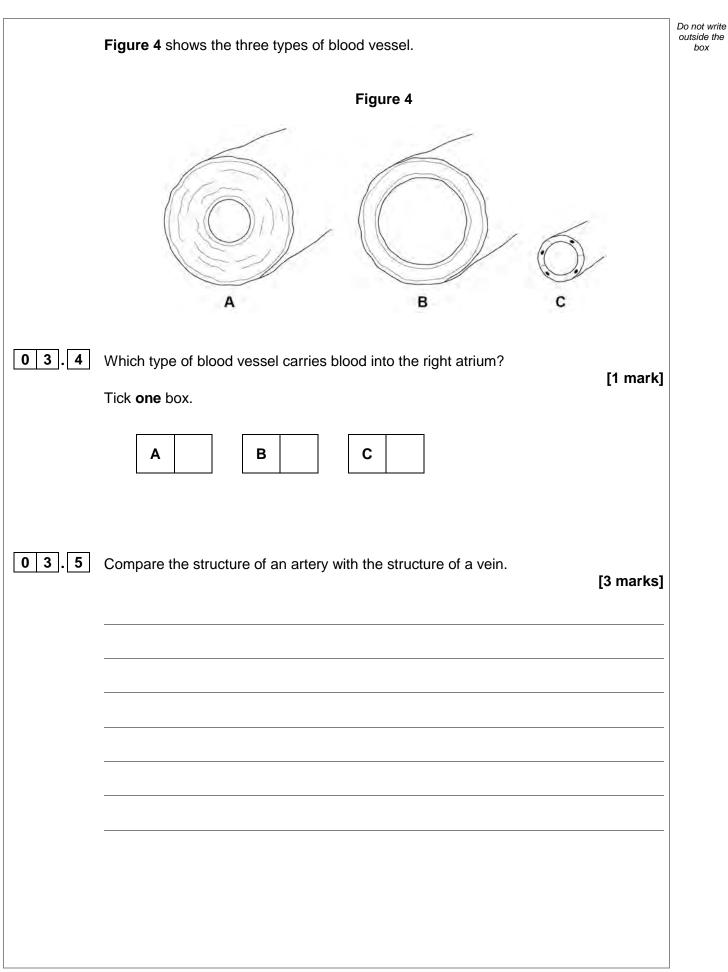




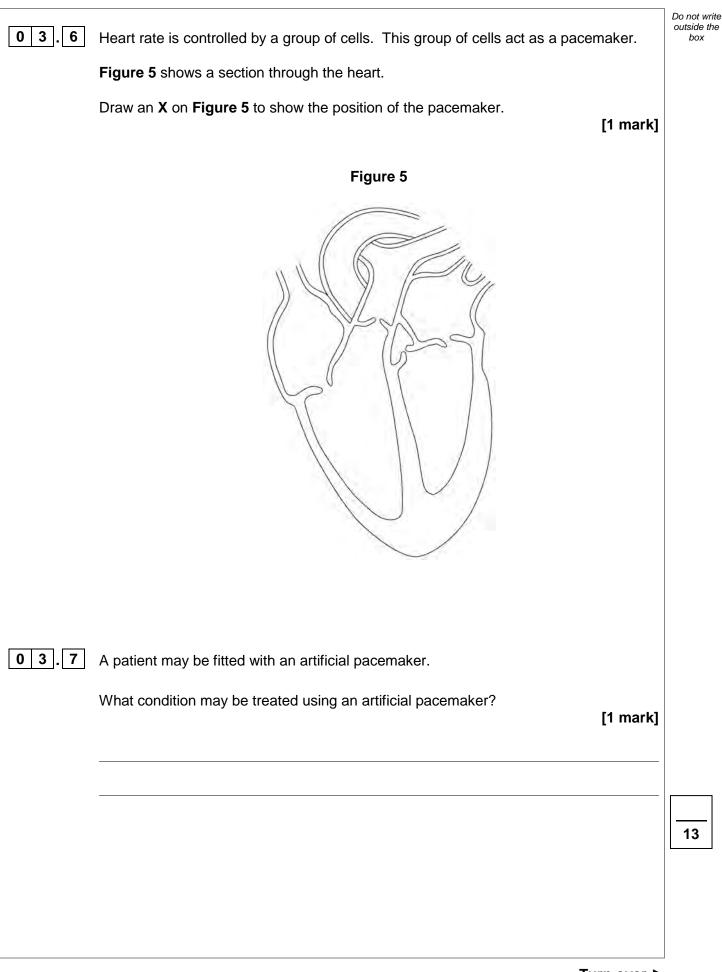
0 3	The circulatory system is composed of the blood, blood vessels and the heart.	Do not write outside the box
03.1	Urea is transported in the blood plasma. Name <b>two</b> other substances transported in the blood plasma. [2 marks]	]
	1 2	-
03.2	Some athletes train at high altitude. Training at high altitude increases the number of red blood cells per cm <sup>3</sup> of blood.	
	Explain why having more red blood cells per cm <sup>3</sup> of blood is an advantage to an athlete. [3 marks]	]
		-
		-
		-
03.3	Which <b>two</b> blood vessels carry deoxygenated blood? [2 marks] Tick <b>two</b> boxes.	1
	Aorta	
	Pulmonary artery	
	Pulmonary vein	
	Vena cava	



Turn over ►









Turn over 🕨

IB/M/Jun18/8461/1H

Do not write outside the

box

#### 0 4

A student carried out an investigation using chicken eggs.

This is the method used.

- 1. Place 5 eggs in acid for 24 hours to dissolve the egg shell.
- 2. Measure and record the mass of each egg.
- 3. Place each egg into a separate beaker containing 200  $\text{cm}^3$  of distilled water.
- 4. After 20 minutes, remove the eggs from the beakers and dry them gently with a paper towel.
- 5. Measure and record the mass of each egg.

Table 4 shows the results.

Egg	Mass of egg without shell in grams	Mass of egg after 20 minutes in grams
1	73.5	77.0
2	70.3	73.9
3	72.4	75.7
4	71.6	73.1
5	70.5	73.8

#### Table 4

0 4 . 1

Another student suggested that the result for egg **4** was anomalous.

Do you agree with the student?

Give a reason for your answer.

[1 mark]



04.2	Calculate the percentage change in mass of egg <b>3</b> . [2 marks]	Do not write outside the box
	Percentage change in mass =	
04.3	Explain why the masses of the eggs increased. [3 marks]	
04.4	Explain how the student could modify the investigation to determine the concentration of the solution inside each egg.	
	[3 marks]	

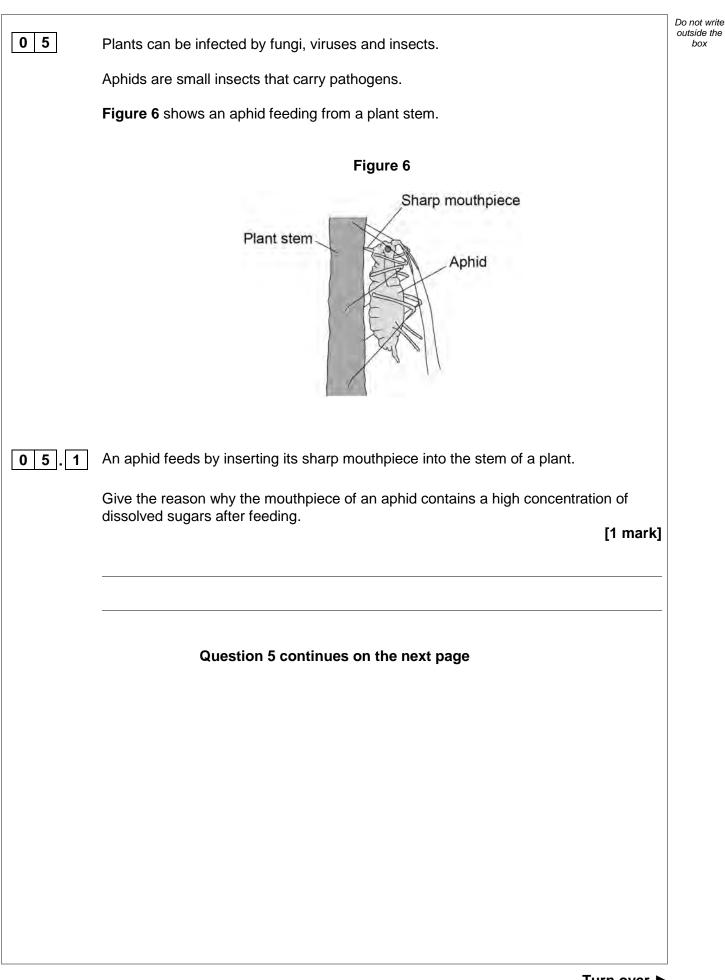


Turn over ►

	Chicken egg s cytoplasm of t		Calcium ions are moved from the	e shell into the	Do not w outside box
	Table 5 show	s information about the	concentration of calcium ions.		
	Table 5				
		Location	Concentration of calcium ions in arbitrary units		
		Egg shell	0.6		
		Egg cytoplasm	2.1		
0 4.5	Explain how c	alcium ions are moved	from the shell into the cytoplasm	of the egg. [3 marks]	
					<b></b>
					12



box





Turn over ►

		P

0 5.2	Plants infected with aphids may show symptoms of magnesium deficiency.	
	Magnesium deficiency symptoms include:	
	yellow leaves	
	stunted growth.	
	Explain how a deficiency of magnesium could cause these symptoms.	
		[5 marks]



0 5.3	A farmer thinks a potato crop is infected with potato virus Y (PVY).	Do not write outside the box
	The farmer obtains a monoclonal antibody test kit for PVY.	2011
	To make the monoclonal antibodies a scientist first isolates the PVY protein from the virus.	
	Describe how the scientist would use the protein to produce the PVY monoclonal antibody.	
	[4 marks]	
		10
	Turn over for the next question	
	Turn over ►	



06	Cystic fibrosis (CF) is a genetic disorder caused by a change in a gene.	Do not w outside t box
06.1	What molecule are genes made of? [1 mark	<]
		-
06.2	CF affects the cell membranes of cells in the lungs and digestive system. What is the function of the cell membrane?	۲]
06.3	In a person with CF, cells lining the lungs and digestive system create too much	_
	<ul> <li>mucus.</li> <li>The mucus can:</li> <li>block the duct leading from the pancreas to the small intestine</li> <li>block the tubes leading to the alveoli in the lungs.</li> </ul>	
	Explain why children with CF grow more slowly than children without CF. [6 marks	5]
		_
		_
		_
		_



Do not write outside the box

	Table 6 shows in	nformation about people in t	he UK in 2015.	
		Table	e 6	
			Median age in years	
		People with CF	19	
		Whole population	40	
6.4	Describe how th	e median age of a group of	people can be determined	[2 marks]
			r people with CF is lower t	



Turn over ►

IB/M/Jun18/8461/1H

Do not write outside the

box

**06**. **6** People with a lung function below 30% may need a lung transplant.

 Table 7 gives information about people with CF in 2015.

#### Table 7

Lung Function (%)	Percentage of people with CF
>75	22
51 – 75	72
30 – 50	4
<30	2

In 2015, the total number of people with CF in the UK was 10 800.

Calculate how many people with CF in the UK in 2015 would **not** need a lung transplant.

[2 marks]

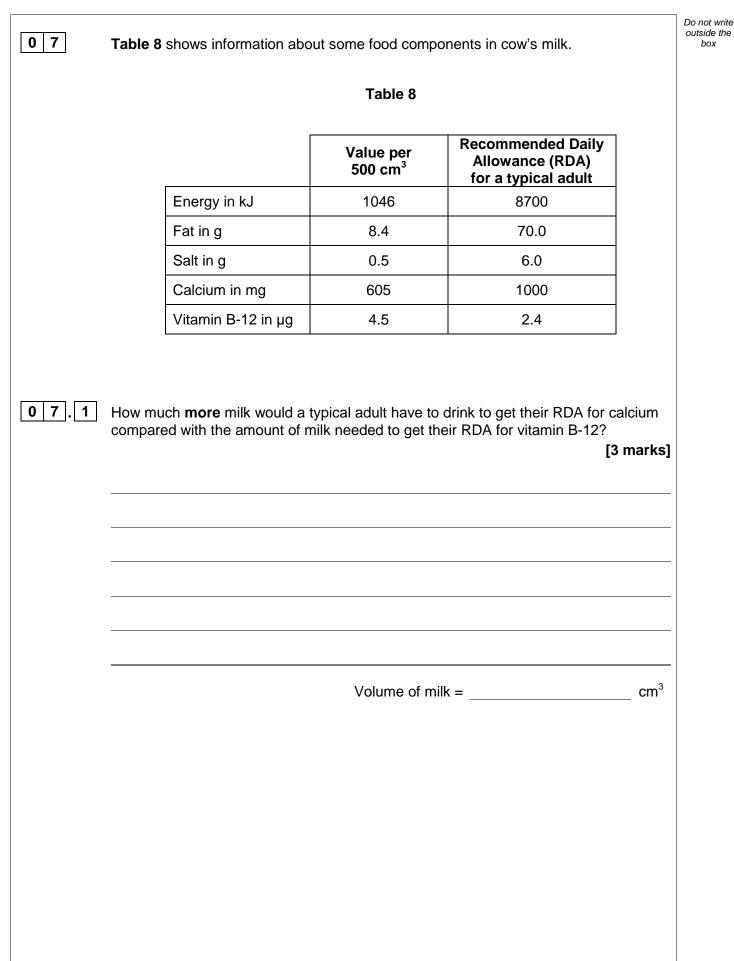
Number of people = \_\_\_\_\_



06.7	Lung transplants from donors have risks. One risk is organ rejection.	Do not write outside the box
	Scientists are researching how to solve the problem of organ rejection and hope to use stem cells to create healthy lungs.	
	The healthy lungs can then be transplanted into CF patients without the risk of organ rejection.	
	Describe how scientists may use stem cells to create healthy lungs that are <b>not</b> rejected by the CF patient.	
	[4 marks]	
0 6 8	Some people disagree with the use of stem cells because of the risk of cancer.	
	Give <b>one</b> other reason why some people disagree with the use of stem cells to create new organs for transplants. [1 mark]	
		<b></b> ]
		18



Turn over ►









Turn over ►

IB/M/Jun18/8461/1H

Do not write

box

outside the A scientist investigated the effect of bile on the breakdown of fat in a sample of milk.

The scientist used an indicator that is colourless in solutions with a pH lower than 10, and pink in solutions with a pH above 10.

This is the method used.

- 1. Add 1 drop of bile to a test tube and one drop of water to a second test tube.
- 2. Add the following to each test tube:
  - 5 cm<sup>3</sup> of milk
  - 7 cm<sup>3</sup> of sodium carbonate solution (to make the solution above pH 10)
  - 5 drops of the indicator
  - 1 cm<sup>3</sup> of lipase.
- 3. Time how long it takes for the indicator in the solutions to become colourless.

The results are shown in Table 9.

#### Table 9

	Time taken for the indicator to become colourless in seconds
Solution with bile	65
Solution without bile	143

3 Explain why the indicator in both tubes became colourless.

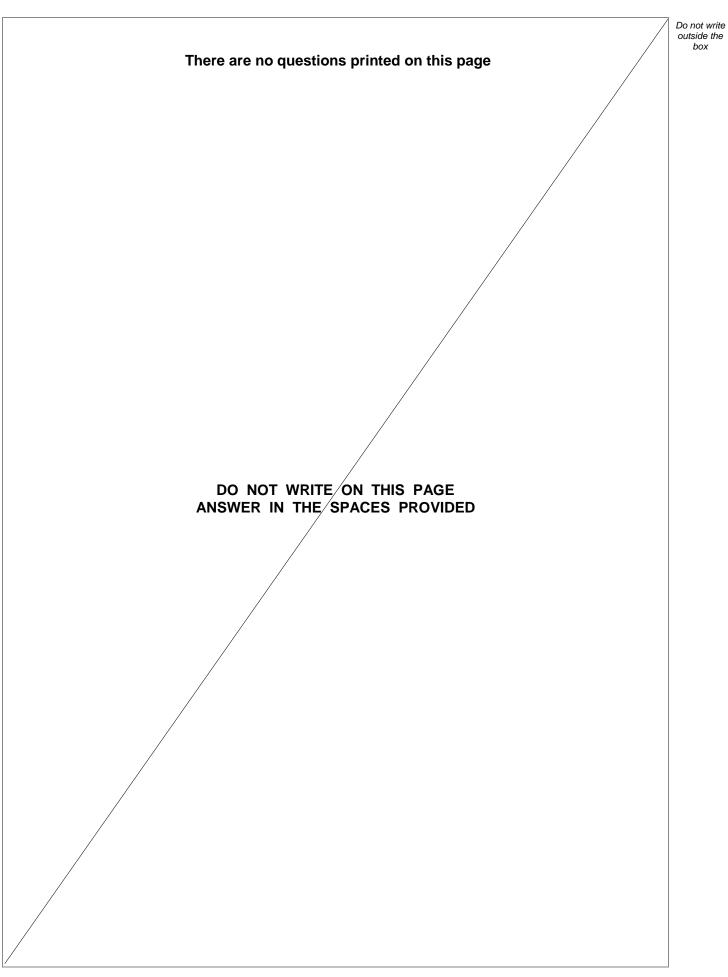
[3 marks]



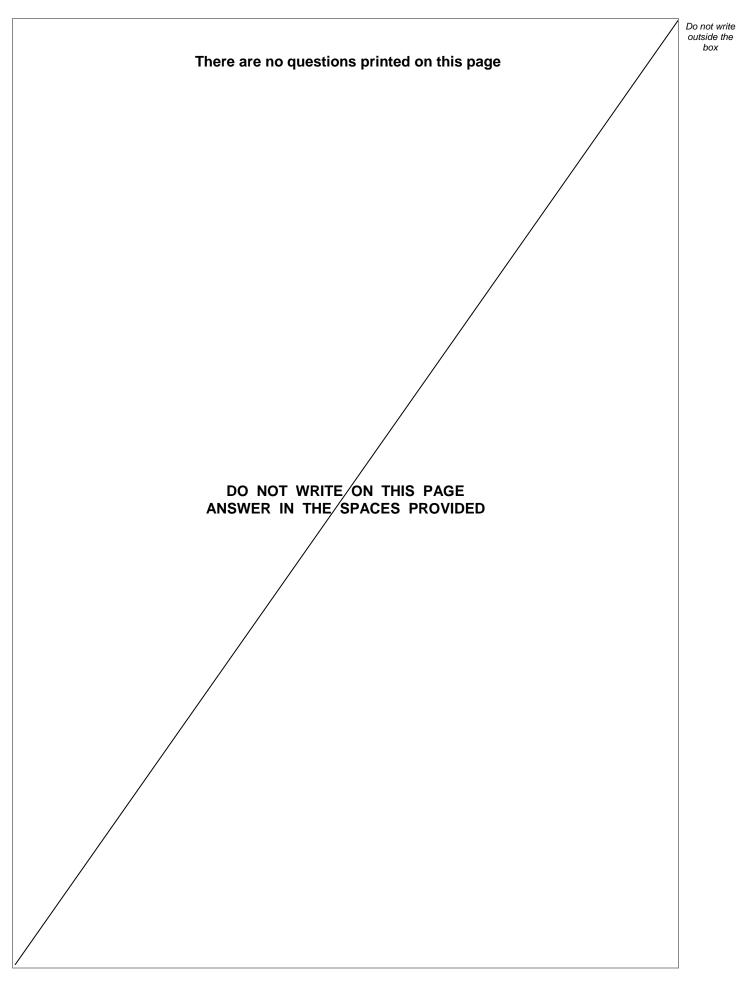
0 7

07.4	Give the reason why the measurement of the time taken for the indicator to become colourless might be inaccurate. [1 mark]	Do not write outside the box
07.5	Explain the difference in the results for the two test tubes in <b>Table 9</b> . [3 marks]	
	END OF QUESTIONS	16














Copyright © 2018 AQA and its licensors. All rights reserved.

